



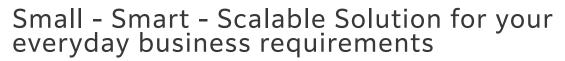


## **New Times, New Apeos**

The new "Apeos" offers advanced features with high security level and easy operability to help business diversify with times. "Apeos" devices are able to connect smoothly with a variety of solutions and services to realise an all new agile remote workstyle of working anytime, anywhere.







# Apeos 3560/3060/2560

Copy/Print	Scan	Fax <sup>*4</sup>	Printing Resolution	Control Panel	
	Colour/Monochrome				•Wireless LAN
3560 35 ppm*1	2 sided Scanning 80 ppm*2*3	Super G3 FAX	1200 × 1200 dpi	7 inches	•Mobile Supported
3060 30 ppm <sup>*1</sup> 2560 25 ppm <sup>*1</sup>	1 sided Scanning 55 ppm*3				•Cloud Interactive

<sup>\*1:</sup> A4 LEF. \*2: Single pass DADF model (2 sided scanning). \*3: A4 LEF 200 dpi to Folder. \*4: Optional.

#### Various combinations



With 1 Tray Module



With 3 Tray Module\*



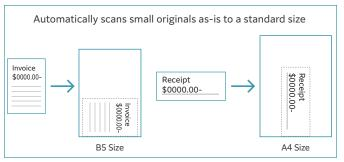
With Side Tray\* Supports distribution output for each of copy, print, and fax jobs

# Uncompromising usability along with compatibility

### Quick scanning of high-volume originals\*1

- Up to 80 ppm can be read at high speed in Scan<sup>\*2</sup>
- One pass DADF will not damage the original document
- Instantly scan without manual entry of each original size
- \*1: Single pass DADF model.
- \*2: 1 pass 2 sided scanning. Our Standard Paper (A4 LEF), 200 dpi, to Folder.
- Up to 130 sheets can be loaded
- Supports minimum size of 49 mm(W) x 85 mm(L)
- Automatically converts custom size originals to standard size





\*Only: Apeos 3560

#### **Uncompromising Image quality**

- High-resolution printing of 1200 x 1200 dpi achieved with LED printhead
- Image Enhancement processing reproduces diagonal lines and the outlines of characters, which can become jagged when printed, more smoothly
- Achieved print that is eye-friendly and easy to scan by taking advantage of the low temperature fusing properties of EA-Eco LGK toner with lower glossiness

# Direct scan to or print from USB\* for efficient operations

- You can directly print the documents stored on a USB flash drive or scanned data can be directly stored on a USB flash drive without using a PC
- \* Optional.



#### Various finishing options are available according to your needs






Finisher-B4/B5 with Booklet Maker Unit



Supports single and double Staple-free Stapling\*1



- \*1: Staple-free stapling is available with Finisher-B5.
- \*2: Optional
- \*3: Booklet Maker Unit is required. When specifying Saddle Staple or Single Fold with Finisher-B4/B5, paper is not folded but creased.
- \*4: 80 gsm paper or less.

# Quick and simple operability

#### Simple layout with easy navigation

Black and gray tone UI gives better contrast for easy recognition.

- Icons are evenly spread for easy recognition
- Consistent operation steps of each function for easy recall
- Home screen personalisation for ease of access to commonly used functions
- Pin regular settings for registering frequent or repeated jobs
- Clear visible light notifications for completed or error jobs
- Subtle sound notification for alert and attention



#### Smartphone becomes a "portable operation panel"

Seamless connectivity with mobile devices for Copy, Fax, Print, Scan\*1 jobs using the Print Utility\*2 application.

- Mobile device can be used as an alternative UI for operations control to minimise common touch points
- Frequent settings can be saved as "Favourites"
- Directly send fax or email with the addresses stored in the smartphone
- Minimise printer touch points for hygiene reasons
- Quickly establish direct Wi-Fi connection by scanning the QR code on the user panel

Note: Connect to machine via wireless environment or Wi-Fi direct connection.

- \*1: E-mail, Scan to Folder
- \*2: It can be downloaded free of charge from Google Play™ or App Store.



Supports wireless LAN environment\*1.

- Supports free addressing in the office with Wi-Fi support
- Up to five Wi-Fi Direct multifunction devices can be connected at the same time
- Supports direct mobile printing\*2
- Print Utility, AirPrint, and Mopria® Print Service are supported
- \*1: Optional.
- \*2: When connecting to Wi-Fi Direct.

# Print out from any multifunction device within the office

With Server-less On-Demand Print\*, you have the flexibility to print and collect the print outs from any of the connected multifunction devices.

- Improves productivity by printing from another available multifunction device when the current device is in use
- Up to 100 units can be linked
- Specific job settings can be revised at the device level to save time (1 sided to 2 sided, adding staple, all monochrome)
- \* Optional.

# Simple device management with Server-less Authentication

Server-less Authentication\* enables user information to be synchronised among multifunction devices in the same group and allows administrators to reduce their workloads.

- Simply tap your card to link the user ID with the multifunction device
- The ID information is automatically shared with the other multifunction devices in the same network
- Authentication can be performed with any devices in the office
- \* Optional.



#### Simple scanning to yourself

With ScanAuto, you can easily send scanned data with a touch of a button.

- Automatically adjusts the orientation or 1-sided/2-sided of the original document
- Automatically sets user mail address as the destination by using user authentication function

#### Multiple destination scanning

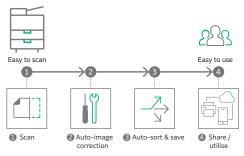
Multiple destination scan enables concurrent multi destinations, scan to PC folders, e-mail, and URL.

 Business continuity planning can be established by saving a copy of each scan on PC or Server (URL)

# Digitisation of paper documents for effortless document management

With Scan Delivery\*, you can automatically process and store scanned images by simply pressing the preset button for each workflow or document type.

- Automate to set file format, file name, OCR\*, etc.
- Automatically stores scanned and processed documents in the appropriate destination
- Specify particular words or characters in a document as the folder or file name
- $\, \bullet \,$  0 and other frequently mis-recognised characters can be read correctly
- \* Optional.





#### QR codes and bar codes application

Where QR code or bar code is available on the headsheet or content body of the original document for scanning, Scan Delivery will recognise and process the information accordingly.

# Streamline operations for remote work style

# Do not miss any faxes when you are working remotely

Paperless fax function automatically stores received faxes into folders which can be transferred to a PC or sent as emails.

- Received faxes can be forwarded to your mobile device by email
- Received faxes can be transferred to Working Folder\*
- It can be sorted by fax number, date received, and person in charge\*2
- $\bullet$  Incoming fax processing can be switched by time, day of the week and  $\mathsf{period}^{*2}$
- For example, you can switch from paper-based output to an electronic transfer in a single operation\*<sup>2</sup>
- \*1: Cloud services provided by FUJIFILM Business Innovation. A separate contract is required.
- \*2: Optional.

# Easy and secure output even when you are working remotely

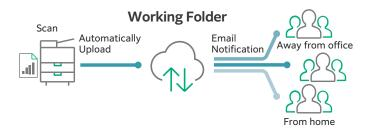
With Cloud On-Demand Print\*, you can register documents from a PC or mobile device to the cloud server and print them from the designated multifunction device.

- Can be operated securely using a User ID and password
- Fear of loss or stolen data is minimised
- No dedicated driver is required
- \* Cloud services provided by FUJIFILM Business Innovation. A separate contract is required.

#### Share information anytime, anywhere

With Working Folder\* and internet access, documents can be viewed regardless of time and location.

- Can be linked smoothly with multifunction devices, DocuWorks, and mobile devices
- Documents in Working Folder can be printed from the control panel
- Scanned documents will be assigned a file name and stored in Working Folder. An email notification will be sent to relevant users

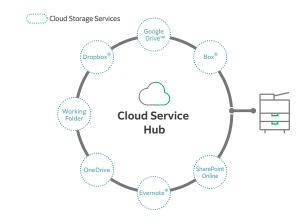


\* Cloud services provided by FUJIFILM Business Innovation. A separate contract is required.

#### Centralised cloud integration

Cloud Service Hub\* allows single sign-on to multiple cloud storage services.

- Specific storage location can be assigned for scanned documents directly from the multifunction device
- Searching documents from multiple cloud services is supported
- Full-text search on scanned documents can be performed with OCR



\* Cloud services provided by FUJIFILM Business Innovation. A separate contract is required.

#### Towards a sustainable society

FUJIFILM Group strive for developing a sustainable society by means of environment friendly products with less power consumption and  $CO_2$  emissions.

- Reducing energy consumption
  - -Less energy & noise with high resolution printing on LED printhead
  - -Low temperature fusing & high quality print with EA-Eco LGK toner
  - -Smart Energy Save distributes power only to the features requested by users
- Smaller carbon footprint
  - -Reduce  $CO_2$  emissions by adoption of environmentally friendly inedible woody biomass plastic for selected parts
  - -Deploy recycling system that collects and recycles used devices and consumables

- Reducing wastage
- -Zero waste & contamination free setup with Staple-free Staple
- -Reduce unnecessary paper consumption by using functions like paperless fax, multi-up printing, scan workflow and authentication process to restrict wasteful printing







Hospitality (Food and Service) Industry

Hospitality

Hospitals

- Inclusive society
- -Switch swiftly between multiple languages\* on the UI panel for a diverse workforce in your office
- $^{\star}$  Japanese, English, Chinese (Simplified/Traditional), Korean, Thai, Vietnamese, and Indonesian.

# Safeguard important information

Information is an important asset which should be protected at all cost

#### Protect from unauthorised user

### Multiple options of setting user authorisation allow administrator to select a right combination as per given environment.

- Local Authentication
- Authentication by Remote Server\*
- IC Card Authentication\*
- User-specific feature access
- Private Charge Print
- \* Optional

## Additional layer of unwanted access can be created for specific users. (e.g. guests).

- Secondary Ethernet Kit\*
- \* Optional.

### **Protects Data**

### Protects against any malicious intent of hacking, tampering with device / system settings.

- Encryption of stored data
- Uses TPM\* 2.0 chip for encryption key management
- Deletes settings and document information all at once
- \* Trusted Platform Module

### Protects the information by means of strong encryption while transferring it between devices, servers etc.

- Encryption of communication paths by SSL/TLS or IPsec
- Encryption when transferring via SMBv3 and SFTP
- Scan file encryption/signature
- Email encryption and signature by S/MIME
- TLS version limit
- Elliptic curve cryptography
- WPA3

#### Protect from unauthorised access

Protects device settings at multiple levels by clearly demarking change restrictions for different target audience - End users, IT administrators and Service Engineers.

- Service representative operation restriction
- Account lock to prevent unauthorised access
- Information for changing the default password
- Warnings displayed when using global IP address

### Prevents unauthorised program from installing without notice. Robust IT audits are supported with device data logs for easy tracking.

- Software signature verification
- Remote update restrictions
- IP address filtering
- Tampering detection at startup and automatic restoration when tampering is detected
- Prevention of tampering during operation
- Audit log
- Audit log system transfer

### Prevents operation errors

## Prevents information leakage due to inadvertent mistakes by administrators and users.

- Scan documents to be delivered to fixed destination
- Re-enter fax recipient
- Annotations
- Hidden text printing\*
- Digital code embedding and tracking function\*
- Optional



#### Reliable support system

#### Easy solutions to resolve problems

From supplies replacement to unexpected device failures, most problems can be resolved without waiting for the service representatives or sales representatives.

#### 1. Resolve problem using the "Help" function on the device

- Self Help information is available on the control panel
- Self Help information can be accessed via the mobile device by scanning the QR code displayed on the control panel





#### 2. "Remote Assistance" with the help of operators

- Connects directly to the Support Centre
- An operator will remotely access the multifunction device to resolve the problem by guiding through the steps on the shared control panel

# Keeping a close eye on your multifunction device on a daily basis

Monitoring the multifunction device status to minimise operation down time.

- Check billing meter
- Automatically delivers consumables when cartridges level is low
- Detect machine errors for early invention to rectify the problem Note: You need to apply for using the EP service. (free of charge).

#### Apeos 3560 / 3060 / 2560 **Functions & Specifications**

#### Basic Specifications / Copy Function

	cerricatio	iis / copy i aii		
Item			3060	2560
Туре		Desktop / Console		
Memory cap	acity	4 GB (Max: 4 GB)		
Storage Device Capacity*1		128 GB		
Copy Resolution		600 x 600 dpi		
Printing Reso		1200 × 1200 dpi		
Warm-up Time		[Embedded Plug-ins When enabled: 28 stemperature)	econds or less (23 o	degrees Celsius room
Recovery Time	ne from Sleep Mode)	14 seconds or less (23	3 degrees Celsius roo	om temperature)
Original Size		Maximum of A3, 11 x 17", 297 x 432 mm for both Sheet and Book		
	Max	A3, 11 x 17"	,	
	Min	A5 [Postcard (100 x 148 mm), when using Bypass Tray]		
Paper Size	Image loss width	Lead edge 4.0 mm, Trail edge 2.0 mm, Right/Left edge 2.0 mm		
Paper	Paper Tray	60 to 256 gsm		
Weight*3	Bypass Tray	60 to 216 gsm		
First Copy O		4.5 sec. (A4 LEF)		
тизт сору О	A4 LEF	4.5 SEC. (A4 LEF)		
	/ JIS B5 LEF		30 ppm	25 ppm
Continuous	A4		23 ppm	19 ppm
Copy Speed*4		13 ppm	13 ppm	11 ppm
	JIS B4	22 ppm	20 ppm	16 ppm
	A3	19 ppm	17 ppm	14 ppm
	Standard	500 sheets x 1-tray		
Paper Tray Capacity*5	Optional	1 Tray Module / 1 Tray Module with Cabinet: 500 sheets x 1-tray 3 Tray Module: 500 sheets x 3-tray		
	Max	2096 sheets [Standa		2]
Output Tray		Upper Center: 250 s Lower Center: 250 s	sheets (A4 LEF),	
Power Suppl	V	AC220-240 V +/- 10		common
Maximum Po Consumption	ower	1.76 kW (AC220 V +/- Sleep Mode: 0.4 W (A Low Power Mode: 51 Ready Mode: 93 W (A	- 10%), 1.92 kW (AC C230 V +/- 10 %) W (AC230 V +/- 10 °	240 V +/- 10%)
	Model-CPS	W 590 x D 659 x H 8 W 590 x D 659 x H 8 installed.) W 590 x D 659 x H 1 with Cabinet is insta	771 mm 385 mm (when opti 1122 mm (when op lled.)	ional 1 Tray Module is ational 1 Tray Module ational 3 Tray Module
Dimensions	Model-CPS-B	W 590 x D 659 x H 7 W 590 x D 659 x H 8 installed.) W 590 x D 659 x H 1 with Cabinet is insta	381 mm (when opti 1118 mm (when op lled.)	ional 1 Tray Module is ational 1 Tray Module ational 3 Tray Module
Weight*7	Model-CPS	55 kg 65 kg (when optional 77 kg (when optional 80 kg (when optional	al 1 Tray Module is i I 1 Tray Module with al 3 Tray Module is i	nstalled.) Cabinet is installed.) nstalled.)
J	Model-CPS-B	57 kg 67 kg (when optional 79 kg (when optional 82 kg (when optional	al 1 Tray Module is i I 1 Tray Module with al 3 Tray Module is i	nstalled.) Cabinet is installed.) nstalled.)

- \*1: The Storage Device Capacity is not totally available for customers.

  \*2: Embedded Plug-ins / Custom Services are enabled as factory default. You can change the settings if needed.

  \*3: It is recommended to use our recommended paper. Correct print output may not be possible depending on the requirement.

  \*4: The speed may be reduced due to the image quality adjustment.

  \*5: 80 gsm paper.

  \*6: 70 gsm paper.

  \*7: Excluding Toner Cartridge.

#### **Print Function**

Item		Description
Type		Built-in type
Continuous	Print Speed*1	Same as the Basic Specifications / Copy Function
Printing	Standard	[PCL Driver] Standard: 600 x 600 dpi, High Resolution: 1200 x 1200 dpi
Resolution	Optional	[Adobe® PostScript® 3™ Driver] Standard: 600 x 600 dpi, High Resolution: 1200 x 1200 dpi
Page	Standard	PCL5 / PCL6
Description Language	Optional	Adobe® PostScript® 3™
	Standard	[PCL Driver] Windows 10 (32 bit / 64 bit), Windows 8.1 (32 bit / 64 bit), Windows Server 2019 (64 bit), Windows Server 2016 (64 bit), Windows Server 2012 R2 (64 bit), Windows Server 2012 (64 bit)
Supported Operating		[Mac OS X Driver] macOS 11 / 10.15 / 10.14 / 10.13
System*2	Optional	[Adobe® PostScript® $3^{TM}$ Driver] Windows 10 (32 bit / 64 bit), Windows 8.1 (32 bit / 64 bit), Windows Server 2019 (64 bit), Windows Server 2012 (64 bit), Windows Server 2012 R2 (64 bit), Windows Server 2012 (64 bit) macOS 11 / 10.15 / 10.14 / 10.13
Interface	Standard	Ethernet 1000BASE-T / 100BASE-TX / 10BASE-T, USB3.0
ппенасе	Optional	Wireless LAN (IEEE 802.11a / b / g / n / ac)

<sup>\*1:</sup> The speed may be reduced due to the image quality adjustment. The printing speed may be reduced depending on the document.
\*2: Please refer to our official website for the latest supported OS.

#### Scan Function

Item		Description	
Туре		Colour Scanner	
Scan Resolution		600 x 600 dpi, 400 x 400 dpi, 300 x 300 dpi, 200 x 200 dpi	
Scan Speed		Same as the Scan Speed for the Duplex Automatic Document Feeder	
Interface	Standard	Ethernet 1000BASE-T / 100BASE-TX / 10BASE-T	
mieriace	Optional	Wireless LAN (IEEE 802.11a / b / g / n / ac)	

#### Fax Function (Optional)

Item	Description	
Original Size	Max: A3, 11 x 17", Long document (Longest 600 mm)	
Recording Paper Size	Max: A3, 11 x 17"; Min: A5	
Transmission Time	2 seconds and more but fewer than 3 seconds*1	
Transmission Mode	ITU-T G3	
Applicable Lines	Telephone subscriber line, PBX, Fax communication (PSTN),	

<sup>\*1:</sup> When A4 size document with approximately 700 characters is transmitted in standard image-quality (8 x 3.85 lines/mm) and in high-speed mode (28.8 kbps or faster, JBIG). Only indicates the time for transmitting the image information and does not include the communication control time. The total communication time will vary depending on the contents of the document, the type of machine receiving the fax, and line condition.
\*2: No. of FAX lines is up to 3 ports. Port refers to number of channels for FAX.

#### **Duplex Automatic Document Feeder**

- up : ox / tuto : : uto : uto : : uto : uto : : uto : u				
Item		3060	2560	
Original Size / Paper Weight		Max: A3, 11 x 17"; Min: A5*1 38 to 128 gsm (In Duplex: 50 to 128 gsm)		
Capacity*2		110 sheets	-	
Scan	Copy (A4 LEF, Simplex)	30 ppm	25 ppm	
Speed*3	Scan	B/W: 55 ppm, Colour: 55 ppi [Standard Document (A4 LEF	m i), 200 dpi, to Folder]	

- \*1: The minimum custom size is 125 x 85 mm.
  \*2: 70 gsm paper.
  \*3: The scanning speed varies depending on the documents.

#### Duplex Automatic Document Feeder [1 pass, 2 sided scanning]

Item		3560
Original Size / Paper Weight		Max: A3, 11 x 17"; Min: A6*1 38 to 128 gsm (In Duplex: 50 to 128 gsm)*2
Capacity*3		130 sheets
Scan	Copy (A4 LEF, Simplex)	35 ppm
Speed*4	Scan	B/W: 55 ppm, Colour: 55 ppm (1 pass, 2 sided scanning: B/W 80 ppm, Colour 80 ppm)[Standard Document (A4 LEF), 200 dpi, to Folder]
A T 1		1 40 05

- $^{*}1:$  The minimum custom size is  $49\times85$  mm.  $^{*}2:$  Custom sizes from  $49\times85$  mm to  $55\times91$  mm are available from 38 to 209 gsm.  $^{*}3:$  70 gsm paper.  $^{*}4:$  The scanning speed varies depending on the documents.

#### Side Tray

0.00	
Item	Description
Paper Capacity*	100 sheets
Dimensions	W 347 x D 419 x H 201 mm

<sup>\*: 70</sup> gsm paper.

#### Finisher-A2 (Optional)

Item		Description	
Туре		Sort (Offset available) / Stack (Offset available)	
Paper Size		Max: A3, 11 x 17"; Min: Postcard (100 x 148 mm)	
Paper Weight		60 to 256 gsm	
Paper Capacity*1		[Without Stapling] A4: 500 sheets; JIS B4: 250 sheets; A3 or larger: 200 sheets; Mixed Size Stacking*2: 250 sheets [With Stapling] 30 sets	
	Capacity	A4: 50 sheets (90 gsm or less), JIS B4 or larger: 30 sheets (90 gsm or less)	
Charala	Paper Size	Max: A3, 11 x 17"; Min: JIS B5 LEF	
Staple	Paper Weight	60 to 256 gsm	
	Position	Single stapling, Dual stapling	
Dimensions*3 / Weight		W 658 x D 461 x H 238 mm, 11 kg	
44 70		·	

- \*1: 70 gsm paper.
  \*2: When larger size sheets are stacked on top of smaller size sheets.
  \*3: Width 478 mm when the paper support is stored.

- Notes

  I) If the storage media (such as hard disk drives) of the base unit fail, loss of received data, accumulated data, registered setting data, etc. may occur. In no event shall "the company" be liable for any damages whatsoever arising from loss of data.

  2) Functional spare parts will be available for at least 7 years after the product is no longer manufactured.

#### Finisher-B4 / B5 (Optional)

Item		Finisher-B4	Finisher-B5	
Type		Sort (Offset available*1*2) / Stack (Offset available*1*2)		
Paper Size*3		Max: A3, 11 x 17"; Min: A5		
Paper Weigh	nt	60 to 256 gsm		
Paper Capacity*4		[Without Stapling] A4: 2000 sheets, JIS B4 or larger: 1000 sheets, Mixed Size Stacking*5: 300 sheets [With Stapling] A4: 100 sets or 1000 sheets*6, JIS B4 or larger: 75 sets or 750 sheets [With Booklet Finishing*7] 50 sets or 600 sheets [With Flold*7] 500 sheets		
	Capacity	50 sheets (90 gsm or less)	Staple: 50 sheets (90 gsm or less), Staple-free Staple*8*9: 10 sheets (80 gsm or less)	
Charala	Paper Size*10	Max: A3, 11 x 17"; Min: A5 LEF		
Staple	Paper Weight	60 to 256 gsm	Staple: 60 to 256 gsm, Staple-free Staple <sup>-8 +9</sup> : 60 to 105 gsm	
	Position	Single stapling, Dual stapling		
	Number of Holes	2-hole / 4-hole punch or 2-hole / 3-hole punch (US Specifications		
Punch*11	Paper Size*12	Max: A3, 11 x 17"; Min: A5 LEF		
	Paper Weight	60 to 220 gsm		
D 11.	Capacity	Saddle Staple: 15 sheets; Single Fold: 5 sheets		
Booklet Finishing*7	Paper Size	Max: A3, 11 x 17"; Min: A4, Letter		
i iiiisiiiiig	Paper Weight	Saddle Staple: 60 to 80 gsm*13, Single Fold: 60 to 105 gsm		
Dimensions*14		W 607 x D 653 x H 1041 mm With Booklet Maker Unit: W 607 x D 673 x H 1079 mm		
Weight		26 kg, Punch Kit: + 2 kg, Booklet Maker Unit: + 10 kg	29 kg, Punch Kit: + 2 kg, Booklet Maker Unit: + 10 kg	

- Note: Finisher-B4 / Finisher-B5 is available only when optional 1 Tray Module with Cabinet or 3 Tray Module is attached to Main Unit.

  Note: Only stapled stapling is available with Finisher-B4. You cannot add staple-free stapling function. Note: Both stapled stapling is available with Finisher-B4. You cannot add staple-free stapling function. Note: Both stapled stapling and staple-free stapling are available with Finisher-B5.

  \*1: The offset feature is set to disabled by factory default. The setting can be changed as necessary.

  \*2: Outputs less than 210 mm width are delivered without offset stacking.

  \*3: Paper in the sizes larger than A3 or 11 x 17" or smaller than A5 are delivered to the Centre Tray.

  \*4: 70 gsm paper.

  \*5: When larger size sheets are stacked on top of smaller size sheets.

  \*6: 75 sets or 750 sheets with dual stapling.

  \*7: The Booklet Finishing function requires the optional Booklet Maker Unit for Finisher-B. Make a crease allows you to fold easily. After a job with the Booklet Finishing function specified has been output, the next job may not be delivered until the sheets are removed from the output tray. Also, if larger size sheets are stacked on top of smaller size sheets after a job with the Booklet Finishing function specified has been run, the next job may not be delivered until the sheets are removed from the output tray.

  \*8: Staple-free stapling is available with Finisher-B5.

  \*9: Staple-free stapling on the paper, temperature, humidity, and how the page is turned over.

  \*10: Available staple positions vary depending on the paper size.

  \*11: The Punch function requires the optional 2/4 Hole punch Kit for Finisher-B or US 2/3 Hole Punch Kit for Finisher-B.

  \*12: Available number of punch holes varies depending on the paper size.

  \*13: Covers can be up to 220 gsm (Extra Heavyweight).

  \*14: Inner connector within the body is excluded.

#### Enhanced basic functions

#### Copy

- Paper Supply
- Reduce/Enlarge Slight Reduction
- Auto 2 Sided Output
  Pages per Side
- (2 Pages / 4 Pages / 8 Pages)

  Copy Output (uncollated/collated)
- Copy (ID Card)
   Mixed Size Originals
- Original Size
   Image Enhancement
- Book Copying / 2 Sided Book Copying
- Edge Erase
- Image Shift
   Mirror Image / Negative Image
- Image Rotation
   Booklet Creation
- Multiple-Up x Booklet CreationBook Copying
- Covers
- Poster
- Repeat Image
   Preset Repeat Image
- AnnotationsWatermark(optional)

- · Delete Outside / Delete Inside
- Joint Job
- Sample Job
   Staple / Hole Punch / Crease (optional)

#### Print

- PCL
- PostScript (optional)
- Multi-Model Print Driver 2
   Microsoft Universal Print
- Secure Print
   Sample Set
- Delayed Print
- Print from Folder
- Form Registration
- Multiple-Up
- Booklet Creation Multiple-Up x Booklet Creation
- Poster
- Covers / Separators

- Envelope printing
   Private Charge Print
   Charge Print
   Print from USB (optional)
- Staple / Punch / Crease (optional) Server-less On-Demand Print (optional)

#### Fax (Optional)

- G3 × maximum 3 ports (optional)
- Internet Fax SIP Fax (optional)

- Broadcast Transmission / Group Transmission
   Redial / Resend Unsent Documents
- Rotate 90 Degrees
- Preview
- 2 Sided Scanning Resolution

- Lighten / Darken
   Original Type
   Mixed Size Originals
   Transmission Header

- Priority Send / Delay StartCover Page
- Remote FolderTransmission Report
- Activity Report
   Re-enter Recipient
- Prevents Unsolicited FaxesProhibit Direct Fax

- Receive Paperless Fax
   Simple Image Log Support
   Paperless Fax Delivery (optional)

#### Send Direct Fax Address Book (maximum 5000 entries) • Scan (URL)

- (TWAIN driver/Web browser) Transfer via SMB/FTP/SFTP
  - Email

Scan (Optional)

• Scan to Folder

- Scan to USB (optional)
   Simultaneous transmission such as Email / Transfer via SMB, etc.
- ScanAuto
- PreviewColor Scanning

- 2 Sided Scanning
   Mixed Size Originals
   File Format: TIFF / JPEG / PDF\*1 / XDW(DocuWorks)\*2
- Single File for Each Page
  Searchable Text(optional)
- High Compression (High Speed) (optional)
- Job Flow SheetsScan Delivery (optional)
- \*1: High Compression / Specific Color / Searchable Text / Security / Signature / Optimise For Quick Web
- \*2: Searchable Text / Security / Signature

#### Others

- Local Authentication
- Remote Authentication (optional)
  Azure AD linked authentication (optional)

- IC Card Log In (optional)
  Serverless Authentication (optional)

- Secondary Ethernet (optional)
   Wi-Fi Support (optional)

- Data EncryptionData Overwrite (optional)
- Image Log (optional)
   Message screen from an administrator
- Job History Export

fujifilm.com/fbth

# **FUJ!FILM**

FUJIFILM Business Innovation (Thailand) Co., Ltd. 123 Suntowers A Building, 23rd-26th Floor, Vibhavadi-Rangsit Road, Chomphon, Chatuchak, Bangkok 10900

Call Center: 02-660-8400 Tel: 02-660-8000 Fax: 02-617-6748-9

บริษัท ฟูจิฟิล์ม บิสซิเนส อินโนเวชั่น (ประเทศไทย) จำกัด 123 อาคาร์ซันทาวเวอร์ส เอ ชั้น 23-26 ถนนวิภาวดีรังสิต จอมพล จตุจักร กรุงเทพฯ 10900

โทร: 02-660-8000 แฟกซ์: 02-617-6748-9 Call Center: 02-660-8400

The available model varies depending on the country/region. Please ask the sales representatives for details.

Note: More options may need to be added depending on the model.

representatives for details.

The product specifications, appearance and other details in this brochure are subject to change without notice for improvements.

Reproduction Prohibitions Please note that reproduction of the following is prohibited by law: • Domestic and foreign currencies, government-issued securities, and national bonds and local bond certificates. • Unused postage stamps, post cards, etc. • Certificate stamps stipulated by law. • Reproducing works forming the subject matter of copyright (literary works, musical works, paintings, engravings, maps, cinematographic works, drawings, photographic works, etc.) is not permitted unless the reproduction is for the purpose of personal use, family use or other similar uses within a limited circle.

personal use, family use or other similar uses within a limited circle.

Trademarks •FUJIFILM and FUJIFILM big are registered trademarks or trademarks of FUJIFILM Corporation. •Apeos, DocuWorks, Working Folder, Cloud Service Hub, Cloud On-Demand Print are registered trademarks or trademarks of FUJIFILM Business Innovation Corp. •Adobe, Adobe log, PostScript and PostScript logo are either registered trademarks or trademarks of Adobe in the United States and/or other countries. •Apple, Mac, macOS, OS X and Alfriprint are trademarks of Apple Inc. registered in the US. and other countries. •Mopria, the Mopria Logo, and the Mopria Alliance word mark and logo are registered and/or unregistered trademarks and service marks of Mopria Alliance, Inc. in the United States and other countries. •All product names and company names mentioned in this brochure are trademarks or registered trademarks of their respective companies.



Before using the product, read the Instruction Manual carefully for proper use. Use the product with the power source and voltage specified. Be sure to establish ground connection. Otherwise, electronic shock may result in the case of a failure or